


IFTTT Recipe to Spy on Your Competition

Brought to You by the Rockstars of <u>ThriveThemes</u>

Aggregate Your Competition's Posts into a Google Doc

Use the following <u>IFTTT</u> recipe to create a Google Doc with all of your competitor's blog posts. You'll need to create a new recipe for each competitor, but when you're done you can open the Google Doc at any time to see a constantly refreshing library of posts. Use them for ideas for your own posts or to get a real time market overview of your industry.



🔝 Choose a Trigger

step 2 of 7

New feed item

This Trigger fires every time a new item is added to the feed you specify.

New feed item matches

This Trigger fires every time a new item in the feed you specify contains a particular keyword or simple phrase.



Complete Trigger Fields step 3 of 7

New feed item

🔊 Feed URL

https://thrivethemes.com/feed/

for feed URL requirements, visit the help page

Create Trigger

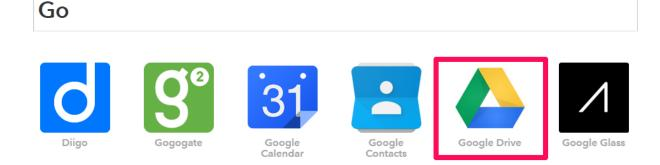
How to find an RSS Feed: https://www.youtube.com/watch?v=N5ydHZxif7U

Choose Action Channel



back 🔺

Showing Channels that provide at least one Action. View all Channels







back 🔺

Upload file from URL

This Action will download a file at a given URL and add it to Google Drive at the path you specify. NOTE: 30 MB file size limit.

Create a document

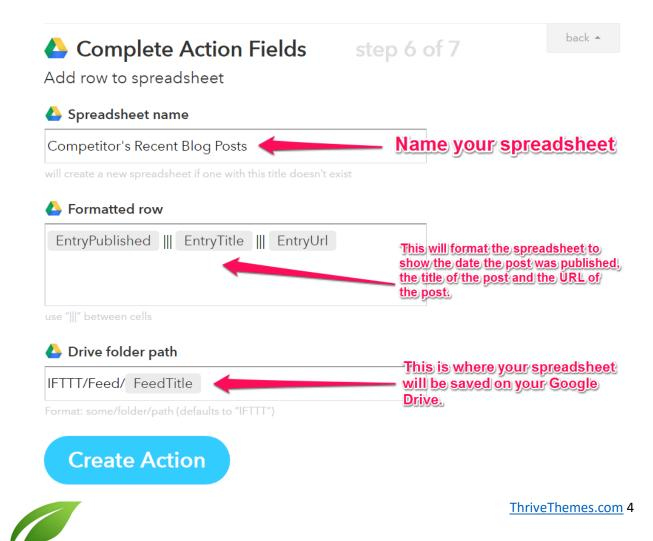
This Action will create a new Google document at the path you specify.


Append to a document

This Action will append to a Google document as determined by the file name and folder path you specify. Once a file's size reaches 2MB a new file will be created.

Add row to spreadsheet

This Action will add a single row to the bottom of the first worksheet of the spreadsheet you specify. NOTE: A new spreadsheet is created after 2000 rows.






Create Recipe



Bonus Recipe: Automate Content for your Twitter Feed

Are there blogs you follow regularly because they are always posting great content? Use this IFTTT recipe to automatically post their great content to your Twitter feed. Set up the recipe for a few of your favorite blogs and relax knowing your twitter is on auto-pilot.



Choose a Trigger step 2 of 7

New feed item

This Trigger fires every time a new item is added to the feed you specify.

New feed item matches

This Trigger fires every time a new item in the feed you specify contains a particular keyword or simple phrase.



back 🔺

Complete Trigger Fields



back 🔺

New feed item

🔊 Feed URL

https://thrivethemes.com/feed/

for feed URL requirements, visit the help page

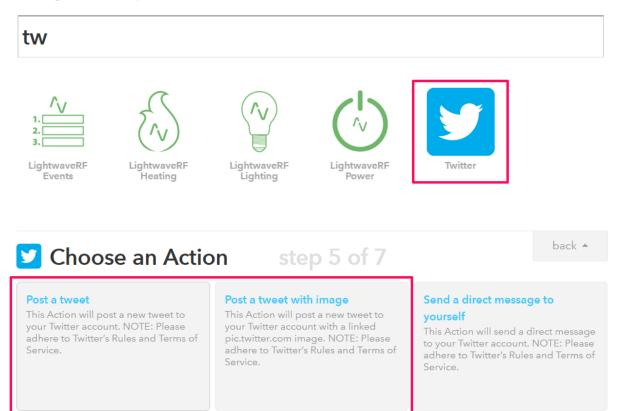
Create Trigger

Choose Action Channel

step 4 of 7

back 🔺

Showing Channels that provide at least one Action. View all Channels



Update profit picture

Update bio

Add user to list

This Action will update your bio and This Action will add a user to a Twitter picture from the image URL Pick either of these two options depending on what you want, specify and optionally two poortic. Please adhere to Twitters where solutit. NOTE: Please adhere to Twitter is one) to your tweet.





